



Digital Full Colour Multifunctional System

# Free to Fit Goes wherever you want



# Where will you put it?

Get the job done with a smartly designed full-colour A3 MFP from Sharp. It has a clean and compact 560 mm-wide profile, so you can place it on a desk, on a counter—almost anywhere. The simple interface of this MFP makes it easy and intuitive to operate. And its ability to handle a wide range of essential business functions is sure to enhance your workflow. As a standalone machine or as part of an office network of MFPs, it's built to fit in perfectly in any workplace.



#### AR (augmented reality) app

Read one of the QR Codes<sup>®</sup> on the right to download the free AReader<sup>®</sup> app, and use the app to read the AR marker printed on this page. The MFP will appear on your device screen as a virtual 3D image\*. \*On-screen image not shown to scale.



iOS









## 4-in-1 Functionality

Four functions—copier, printer, scanner, and fax\*—are packed into one compact unit. \*Not available on BP-10C20. BP-20C25/20C20 requires optional BP-FX10.



## Direct Printing/Scanning with USB Drives

You can directly print from—or scan to—a USB drive, without using a PC.

## Compact Size

Measuring just 560 × 560 × 560 mm\*, this MFP is small enough to place almost anywhere. \*Height is 653 mm for the BP-20C25/20C20 models.



#### Simulate installation with the AR app

Want to display a life-size image\* of a Sharp MFP on your mobile device? Use the AR marker, which you can print out from Sharp's website. This makes it easy to imagine what the MFP will look like in your office or workplace. For details, visit https://global.sharp/products/copier/downloads/armarkers/ or scan the QR Code on the right.

rement of the on-screen MFP may not appear exact in some cases.



Stylish Design

\*Th

e MFP's imple cubic form and two-tone olouring matches any business setting.



## Link with Mobile Devices

The Sharpdesk Mobile\* app lets you smoothly print from—or scan to—a mobile device.

\*Availability varies by country/region. For details, see the Sharpdesk Mobile support website: https://global.sharp/products/copier/docu\_solutions/ mobile/sharpdesk\_mobile/

## Wireless Connectivity\*

The MFP can connect wirelessly with Wi-Fi-capable mobile devices. \*Requires optional MX-EB18. Availability of this option varies by country/region.



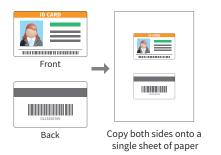
## Fits a range of work styles

□ Want to work more efficiently

- □ Want to print on different paper types
- □ Want to reduce paper use

#### ID Card Copy

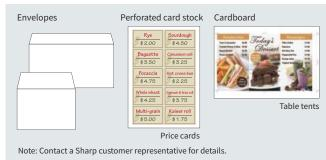
The MFP has a dedicated key that lets you easily copy both sides of a card onto a single page. Whether it's an ID card or a driver's license, you save time, effort, *and* paper.



#### **Versatile Paper Handling**

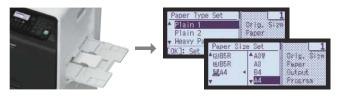
The main unit paper tray can take paper sizes from A3 to A5, while the multi bypass tray can also handle A6 paper. The optional paper feed units handle paper up to 220 g/m<sup>2</sup> thick, while the multi bypass tray takes paper up to 256 g/m<sup>2</sup> thick<sup>\*1</sup>. In addition to plain paper, the MFP can handle a number of other paper types<sup>\*2</sup>, such as envelopes, removable adhesive paper, and glossy paper. Versatile paper handling like this gives you more scope for different printing applications.

\*1: 256 g/m² thick paper cannot be fed via main unit paper tray. \*2: Must be fed via multi bypass tray.



#### **Automatic Paper Setting Screen**

When you feed paper into the multi bypass tray, a paper setting window pops up automatically on the LCD control panel. You don't need to manually call up the setting screen.



#### **Multiple Scan Destinations**

There are many ways to distribute scanned documents. They can be sent to an FTP server, to a network folder, or to a USB drive. Or they can be sent directly to a designated PC desktop\* or as e-mail attachments.

Effective data sharing and management



\*Requires Network Scanner Tool Lite.

#### **Automatic Document Feeding**

An RSPF\* (reversing single pass feeder) efficiently feeds in up to 100 sheets of either one- or two-sided originals. Because you can feed in a batch of multiple pages at once, it boosts copying and scanning efficiency.



\*Not available on BP-10C20.

#### **Poster Printing\***

The MFP can enlarge an image (print data) by up to 16 times (4 × 4) and then divide it onto separate sheets for printing. You can then stick the sheets together to make a giant poster. \*For Windows® OS only





The sheets have a margin so you can glue them together

## ts various business scenarios

□ Want essential business functions

□ Want to integrate printer and fax functions

□ Want to check faxes while outside the office

#### Printing Two Pages on One Sheet

Duplex printing allows printing on both sides of a sheet of paper. The MFP can also print two pages of content on the same side of a sheet of paper. Using both of these functions at the same time lets you print four pages on one sheet. It's a great way to reduce paper use and cut paper costs.



#### Auto Zoom Selection and Fit-to-Page Function

The MFP automatically reduces or enlarges the image to fit the selected paper size. You don't need to manually set the zoom ratio, so there's less chance of printing errors.

#### **Rotation Sort\***

Every other copy of a document is rotated 90 degrees when it's delivered to the output tray. This takes the hassle out of sorting copies and comes in handy when you need to print many copies of multi-page documents.

 $^{\star}\mbox{Two}$  paper trays must be loaded with the same-sized paper in a different orientation (landscape and portrait).

#### Network Scanner Tool Lite\*

Document data scanned on the MFP can be sent to and stored on your PC via a network. With Network Scanner Tool Lite, you can easily store large-volume data (or many separate originals) in a specified folder on your PC.

\*Download from the following website:

https://global.sharp/products/copier/downloads/

#### **Print Hold and Confidential Print**

The MFP's Print Hold function withholds output until you execute a print command from the control panel. For extra security, the Confidential Print function requires you to enter a PIN code at the MFP before printing can start.

#### Super G3 Fax\*

The MFP can work as a Super G3 fax machine, employing JBIG data compression for fast transmission times. Sending files quickly helps to reduce transmission costs.

\*Not available on BP-10C20. BP-20C25/20C20 requires optional BP-FX10.

#### **PC-Fax Transmission\***

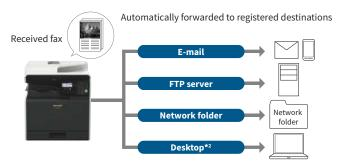
You can directly send a document created on your PC to a recipient's fax machine via the MFP. This saves time, effort, *and* paper, because you don't need to print the document before faxing it.



\*Not available on BP-10C20. BP-20C25/20C20 requires optional BP-FX10.

#### Inbound Routing\*1

Inbound routing lets you forward received faxes to a PC desktop\*<sup>2</sup>, FTP server, network folder, or e-mail address without printing to paper.



\*1: Not available on BP-10C20. BP-20C25/20C20 requires optional BP-FX10. \*2: Requires Network Scanner Tool Lite.

## your needs

- □ Want an MFP that can be used intuitively
- □ Want to protect confidential information
- □ Want to reduce power consumption

#### 5-Line LCD with Backlight

ts

The MFP's control panel is designed to be easy to use. Along with function icons and large buttons, it features a 5-line LCD with backlight. The buttons are indented in the middle to make them easier to press.

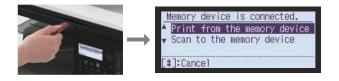
#### **Free-Tilting Control Panel**

The control panel can be tilted freely at various angles. This gives you easy viewing and easy operation, no matter where the MFP is placed or who is using it.



#### **Pop-up Command Screen**

Insert a USB drive into the MFP and a command screen will automatically pop up on the LCD. Right away you can print files from the USB drive or scan documents directly to the USB drive.



#### Eco Scan

The Eco Scan function saves energy by keeping the fusing system shut down whenever it's not needed—for example, when you're sending scans or faxes.

#### **Auto Power Shut-off**

To save electricity, an auto power shut-off function automatically puts the MFP into energy-saving mode after a period of inactivity.



#### **LED Status Lamps**

On the control panel are two LED lamps: one red, one green. These light up to notify you—even from a distance—that, for example, the machine is "now printing" or "out of paper."

#### **Job Programs and Scanner Program Keys**

These features let you register frequently used functions and settings for easy, one-touch recall. This eliminates the need to make settings each time.

#### SSL and IPsec

SSL encryption gives you secure network communications for actions such as printing, e-mailing, or accessing an FTP server. Network security is further boosted by IPsec, which encrypts packets of data sent over the IP network.

#### **IP/MAC Address Filtering**

Only PCs, smartphones, and tablets whose IP address or MAC address is registered are allowed to access the MFP.

#### **User Authentication**

User authentication restricts access to the MFP by requiring a password. Up to 30 users can be registered this way.

#### **Data Erasure**

Retained data, including personal information, can be erased when it's time to replace the MFP. This helps to protect your confidential information.

#### **System Configuration**



Note: If you install the MFP on a floor, Sharp recommends setting it up on a stand (either the BP-DS11, BP-DS10, or BP-DE10). This set-up also requires the BP-CS10 paper tray option.

Certain optional equipment may not be available in some areas.

560 x 585 x 102 mm (22 1/16" x 23 3/64" x 4 1/32")

560 x 585 x 311 mm (22  $^{1}\!/_{16}"$  x 23  $^{3}\!/_{64}"$  x 12  $^{1}\!/_{4}")$ 

4.6 kg (10.2 lbs)

11 kg (24.3 lbs)

Note: All specifications relating to paper capacity refer to 80 g/m<sup>2</sup> paper. \*1: Only short-edge feeding can be used with A5 ( $5 \frac{1}{2}$ " x 8  $\frac{1}{2}$ ") paper.

#### **Specifications for Optional Equipment**

#### BP-CS10 500-Sheet Paper Feed Tray

Paper size	A3 (11" x 17") to A5 (5 <sup>1</sup> / <sub>2</sub> " x 8 <sup>1</sup> / <sub>2</sub> ")*1
Paper capacity	500 sheets
Dimensions (W x D x H)	560 x 560 x 145 mm (22 <sup>1</sup> / <sub>16</sub> " x 22 <sup>1</sup> / <sub>16</sub> " x 5 <sup>23</sup> / <sub>32</sub> ")
Weight (approx.)	6.7 kg (14.8 lbs)

#### BP-DE10 Stand with 2 x 500-Sheet Paper Drawer

Paper size Upper and lowe	er tray A3 (11" x 17") to A5 (5 1/2" x 8 1/2")*1
Paper capacity Upper and lowe	er tray 500 sheets each
Dimensions (W x D x H)	560 x 585 x 329 mm (22 <sup>1</sup> / <sub>16</sub> " x 23 <sup>3</sup> / <sub>64</sub> " x 12 <sup>61</sup> / <sub>64</sub> ")
Weight (approx.)	21 kg (46.3 lbs)

#### External Dimensions (Unit: mm)

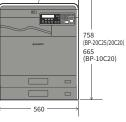
#### Desktop

#### Front

Base Unit (standard)



## Base Unit + Paper Feed Tray





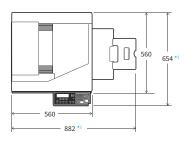
BP-DS11 Low Stand Dimensions (W x D x H)\*2

BP-DS10 High Stand Dimensions (W x D x H)\*2

\*2: Including adjusters and protuberances.

Weight (approx.)

Weight (approx.)



#### Console

#### Front



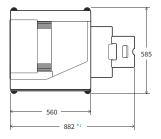
Base Unit + Paper Feed Tray + High Stand



Base Unit + Paper Feed Tray + Stand with 2 x Paper Drawer



Тор



\*1 When multi bypass tray is extended. \*2 When the control panel is tilted at the flattest horizontal angle.

#### **SPECIFICATIONS**


General	
Туре	Desktop
Engine speed	A4 (8 <sup>1</sup> / <sub>2</sub> " x 11")* <sup>1</sup> : Max. 25/20/20 ppm
	A3 (11" x 17"): Max. 14/12/12 ppm
Control panel display	5-line LCD
Paper size	Max. A3W (12" x 18"), min. A6 (5 ½" x 8 ½")*2
Paper capacity	Standard: 350 sheets
(80 g/m <sup>2</sup> )	(250-sheet tray and 100-sheet multi bypass tray)
	Maximum: 1,850 sheets
	(350 sheets & optional 3 x 500-sheet tray)
Paper weight	Tray 1: 60 g/m <sup>2</sup> to 105 g/m <sup>2</sup> (16 lbs bond to 28 lbs bond)
	Trays 2–4 (BP-CS10/DE10): 60 g/m <sup>2</sup> to 220 g/m <sup>2</sup>
	(16 lbs bond to 80 lbs cover)
	Multi bypass tray: 55 g/m² to 256 g/m² (13 lbs bond to 140 lbs index)
Warm-up time* <sup>3</sup>	29 sec.
Memory	2 GB (copy/print shared)
Power requirements	Rated local AC voltage ±10%, 50/60 Hz
Power consumption	Max. 1.44 kW (110 V to 120 V), max. 1.84 kW (220 V to 240 V)
Dimensions (W x D x H)	[BP-20C25/20C20] 560 x 560 x 653 mm $(22^{1}/_{16}" x 22^{1}/_{16}" x 25^{23}/_{32}")$
	[BP-10C20] 560 x 560 x 560 mm ( $22^{1}/_{16}$ x $22^{1}/_{16}$ x $22^{1}/_{16}$ ")
Weight (approx.)	[BP-20C25/20C20] 52 kg (112.5 lbs)
	[BP-10C20] 47 kg (103.7 lbs)
	L,

Copier Original paper size Max. A3 (11" x 17") First copy time\*4 Colour: 11.5 sec. B/W: 8.0 sec. Continuous copy Max. 999 copies Resolution Scan: 600 x 600 dpi, 600 x 400 dpi Print: 600 x 600 dpi Gradation Equivalent to 256 levels Zoom range 25% to 400% (25% to 200% using RSPF) in 1% increments Preset copy ratios Metric: 10 ratios (5R/5E), inch: 8 ratios (4R/4E)

#### Scanner

Scan method	Push scan (via control panel)
	Pull scan (TWAIN-compliant application)
Scan speed <sup>∗₅</sup>	[Colour & B/W] Max. 37 originals/min.
Resolution	Push scan: 100, 150, 200, 300, 400, 600 dpi
	Pull scan: 75, 100, 150, 200, 300, 400, 600 dpi
	50 dpi to 9,600 dpi via user setting*6
File formats	TIFF, PDF, JPEG*7
Scan destinations	Scan to e-mail/desktop*8/FTP server/network folder (SMB)/
	USB drive

- Long-edge feeding.
- Only short-edge feeding can be used with A6 (5 <sup>1</sup>/<sub>2</sub>" x 8 <sup>1</sup>/<sub>2</sub>") paper. In a standard measurement environment. May vary depending on operating conditions and \*2: \*3:
- environment. Long-edge feeding of A4 (8 1/2" x 11") sheets from 1st paper tray, using document glass, MFP in \*4:
- Fully ready condition. May vary depending on operating conditions and environment. Scan speed will vary depending on the type of document, the scan settings, operating conditions, \*5: and environment. Based on Sharp's A4 standard chart, using document feeder, long-edge feeding, one-sided scanning, and factory default settings.
- \*6: Resolution will vary depending on the size of the scanned area.
- \*7: \*8: Colour/greyscale only. Requires Network Scanner Tool Lite.
- \*9: Requires optional MX-EB18. Availability of this option varies by country/region. \*10: Requires optional MX-PK11 for Mac OS.
- \*11: Not available for the BP-10C20.
- \*12: Based on Sharp's standard chart with approx. 700 characters (A4 or 8 1/2" x 11" short-edge feeding) at standard resolution in Super G3 mode, 33,600 bps, JBIG compression.

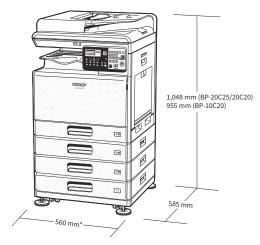


#### Facsimile (requires optional BP-FX10)\*11

Compression method	MH/MR/MMR/JBIG
Communication protocol	Super G3/G3
Transmission time	Less than 3 seconds <sup>*12</sup>
Modem speed	33,600 bps to 2,400 bps with automatic fallback
Transmission resolution	From Standard (203.2 x 97.8 dpi) to
	Ultra Fine (406.4 x 391 dpi)
Recording size	A3 to A5 (11" x 17" to 5 <sup>1</sup> / <sub>2</sub> " x 8 <sup>1</sup> / <sub>2</sub> ")
Memory	64 MB (built-in)
Greyscale levels	Equivalent to 256 levels

Design and specifications are subject to change without prior notice.

 QR Code is a registered trademark of DENSO WAVE INCORPORATED in Japan and other countries. AReader and the AReader logo are registered trademarks of Tokyo Shoseki Co., Ltd. IOS is a trademark or registered trademark of Cisco Systems, Inc. in the US and other countries and is used under license by Apple Inc. Android is a trademark of Google LLC. Windows and Windows Server are either registered trademarks or trademarks of Microsoft Corporation in the US and/or other countries. Mac is a trademark of Apple Inc., registered in the US and other countries. PCL is a registered trademark of Hewlett-Packard Company. PostScript 3 is either a registered trademark or trademark of Adobe in the US and/or other countries. All other brand names and product names may be trademarks or registered trademarks of their respective owners.



\* 882 mm when multi bypass tray is extended.

BP-20C25 shown with optional equipment.

Distributed by:

# SHARP